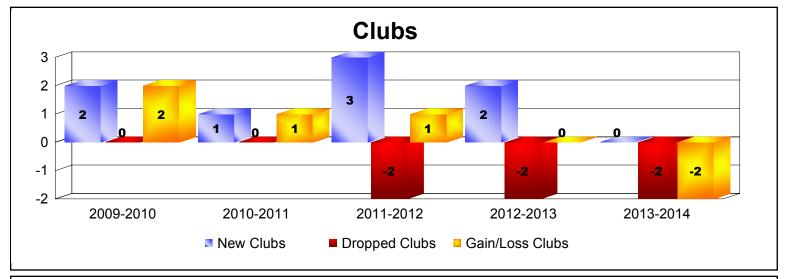
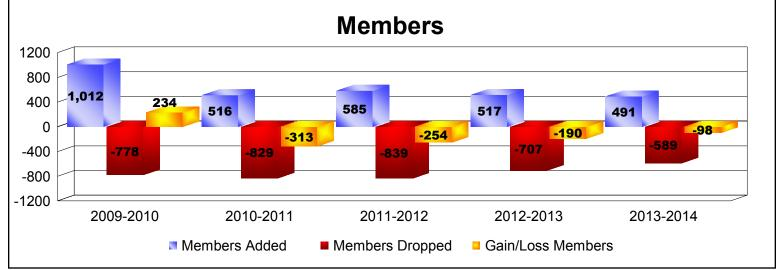
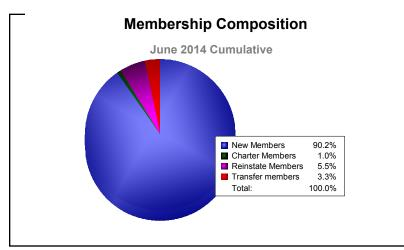
District 354 F

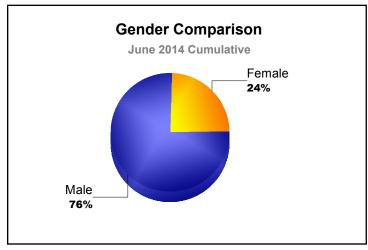
As of June 2014 Cumulative

Year	New Clubs	Dropped Clubs	Gain/ Loss Clubs	New Members	Charter Members	Reinstate Members	Transfer Members	Total Member Added	Total Members Dropped	Gain/ Loss Members
2009-2010	2	0	2	902	59	37	14	1012	-778	234
2010-2011	1	0	1	468	22	22	4	516	-829	-313
2011-2012	3	-2	1	442	99	15	29	585	-839	-254
2012-2013	2	-2	0	425	46	28	18	517	-707	-190
2013-2014	0	-2	-2	443	5	27	16	491	-589	-98
Average	2	-1	0	536	46	26	16	624	-748	-124









MBR0065 Page 1 of 1 9/2/2014 12:30:49PM